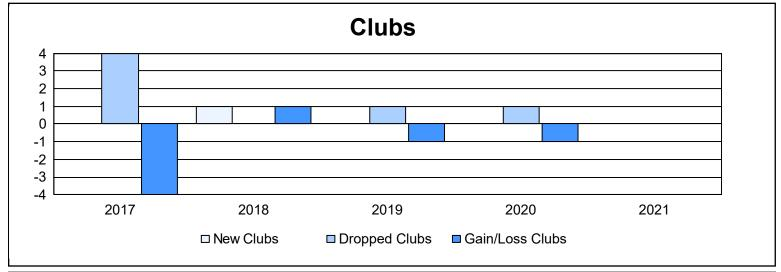
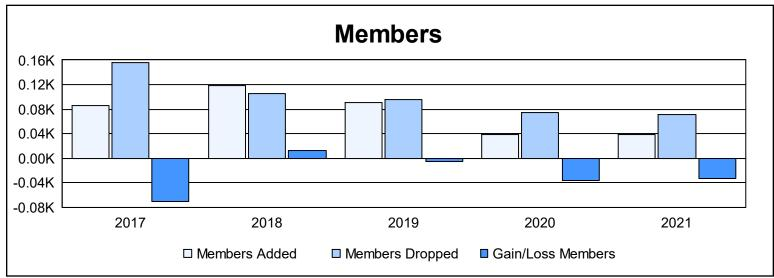
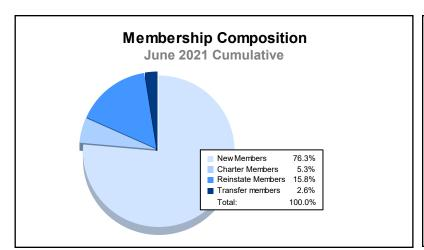
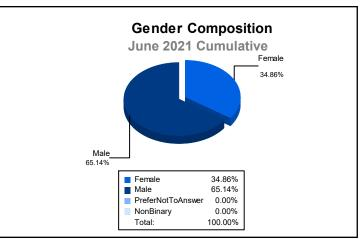
District 7 O As of June 2021 Cumulative

Year	New Clubs	Dropped Clubs	Gain/ Loss Clubs	New Members	Charter Members	Reinstate Members	Transfer Members	Total Member Added	Total Members Dropped	Gain/ Loss Members
2016-2017	0	4	-4	83	0	3	0	86	156	-70
2017-2018	1	0	1	84	23	9	3	119	106	13
2018-2019	0	1	-1	84	0	4	2	90	96	-6
2019-2020	0	1	-1	35	1	0	3	39	75	-36
2020-2021	0	0	0	29	2	6	1	38	71	-33
Average	0	1	-1	63	5	4	2	74	101	-26









MBR0065 Page 2 of 2 8/17/2021 9:40:48AM